





## **WAVE** FLOOR GUIDED

Continuously hinged wall with its weight supported on the floor.





## WAVEHUNG

Suspended continuously hinged wall with no floor track.







Suspended independent element wall with no floor track.



### **TECHNICAL DETAILS**



Wave Door

WAVE can include a single/double door or, ultimately, a full height pass door. Single doors are the closure of a continuous system and can be double if two walls join in the middle, adding the possibility of having a fixed door on the opposite side of the wall jamb.



Enclosed Hinges

WAVE hinges are hidden. Thus, when the wall is closed, there is no element to counter the continuity of the wall. It is one of the outstanding aesthetic points in the development of the wall and is highly sought after by architects and designers.

### **FINISHES**



Note: Other panel finishes and, profiles and glass painting under demand.



#### **Floor Track**

The floor track allows the weight of the structure to rest on it, as well as the closing mechanism. It is a discreet piece and prepared to be adapted to the floor with or without finishina.



#### Suspended without track

WAVE can work suspended on a rail fixed to the slab, running free underneath with no need for any inferior guidance. Alternately, the panels are equipped with a mechanism that ensures the fixation and positioning of the system.





WRITABLE WHITE BRIGHT


Glass



JET BLACK PURE WHITE - RAL 9005 (standard)




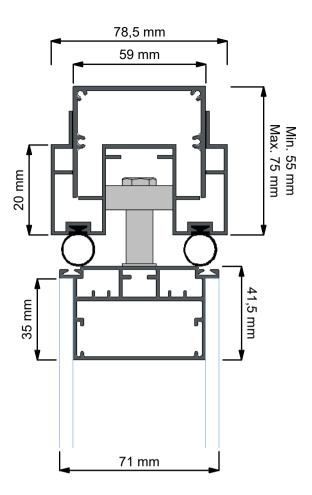
- RAL 9010

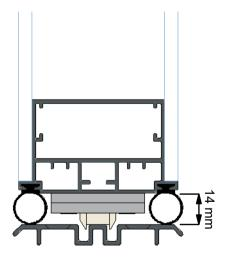


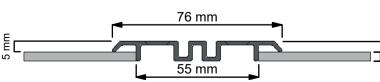
## WAVE FLOOR GUIDE

WAVE was developed in response to market needs to segment spaces, taking into consideration a high aesthetic sense. Innovative and minimalist, WAVE is a wall with enclosed hinges, which is simple to install, ensuring space isolation and fast parking. WAVE FLOOR GUIDED was designed with a floor track, having the wall weight totally supported by it.









## TECHNICAL DATA

#### Dimensions

Thickness in mm – 71mm

#### Construction

Finishes – MFC | HPL | MDF | GLAZED

Element connections – aluminium profiles

#### Operation

Manual

Accoustic Rating dB (RW)	42 - 43
Thickness (mm)	71
Weight kg / m <sup>2</sup>	31(G) - 28(S)
Max Panel Height (mm)	4000
Max Panel Width (mm)	500 - 1200
Panel Construction / Frame	Aluminium
Max Opening Width (mm)	Adjustable

#### Key-Points

Ceiling telescopic track, adaptable to different spaces

Available in a wide range of surface finish options

Floor supporting system

Panel closing system

Including pass door panels and glazing

High aesthetic wall

Hidden hinges




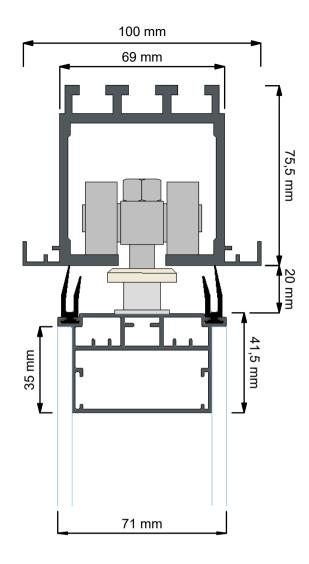


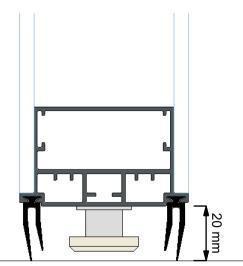


# WAVETOP

After WAVE FLOOR GUIDED success, WAVE TOP HUNG was created for customers looking for an alternative without floor track. The weight is now supported by the upper rail, reinforcing its innovative side and without ever losing its minimalist side.







## TECHNICAL DATA

#### Dimensions

Thickness in mm – 71mm

#### Construction

Finishes – MFC | HPL | MDF | GLAZED

Element connections – aluminium profiles

#### Operation

Manual

Accoustic Rating dB (RW)	42 - 43
Thickness (mm)	70
Weight kg / m²	31(G) - 28(S)
Max Panel Height (mm)	4000
Max Panel Width (mm)	450 - 900
Panel Construction / Frame	Aluminium
Max Opening Width (mm)	Adjustable

#### Key-Points

No floor track


Available in a wide range of surface finish options

Panel closing system

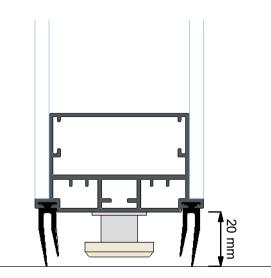
Including pass door panels and glazing

High aesthetic wall

Hidden hinges



## 113,5 mm 71,5 mm 96 mm 20 mi 41,5 35 mm mm 71 mm



# WAVE OPERABLE WALL

WAVE OPERABLE-WALL was also an addition to the range of WAVE solutions. Composed by independent elements, there is a greater versatility. This model is also suspended, with no need for a floor track.



## TECHNICAL DATA

#### Dimensions

Thickness in mm – 71mm

#### Construction

Finishes – MFC | HPL | MDF | GLAZED

Element connections – aluminium profiles

#### Operation

Manual

Accoustic Rating dB (RW)	42 - 43
Thickness (mm)	70
Weight kg / m <sup>2</sup>	31(G) - 28(S)
Max Panel Height (mm)	4000
Max Panel Width (mm)	450 - 900
Panel Construction / Frame	Aluminium
Max Opening Width mm	Adjustable

#### Key-Points

Independent panels can form different layouts and types of parking

Available in a wide range of surface finish options

Moveable wall with reduced thickness

Panel closing system

Including pass door panels and glazing

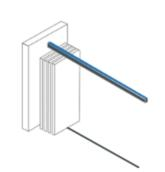
High aesthetic wall

## STACKING SYSTEMS

WAVE - Floor Guided

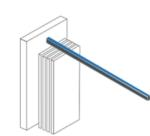
Ceiling Track - Telescopic

Floor Track - Yes

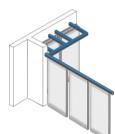




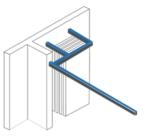
Side Stacking



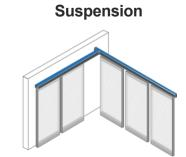
Single Suspension



Twin



Twin Suspension



Twin Suspension





#### WAVE - Top Hung

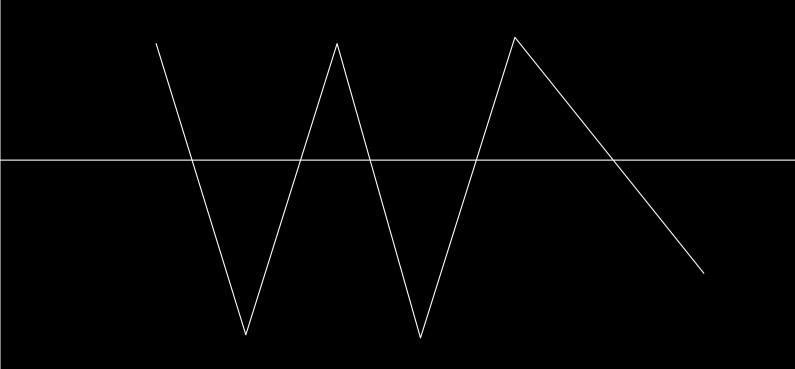
Ceiling Track - Monodirectional

Floor Track - No

WAVE - Operable-Wall

Ceiling Track - Multidirectional

Floor Track - No





+351 244 032 910

www.pcts.pt geral@pcts.pt

R. de Moçambique, Nº 29, Ordem, 2430-379 Marinha Grande, Portugal